


## 345 N NIMITZ HIGHWAY HONOLULU, HI 96817



#### 345 N NIMITZ HWY | HONOLULU, HI

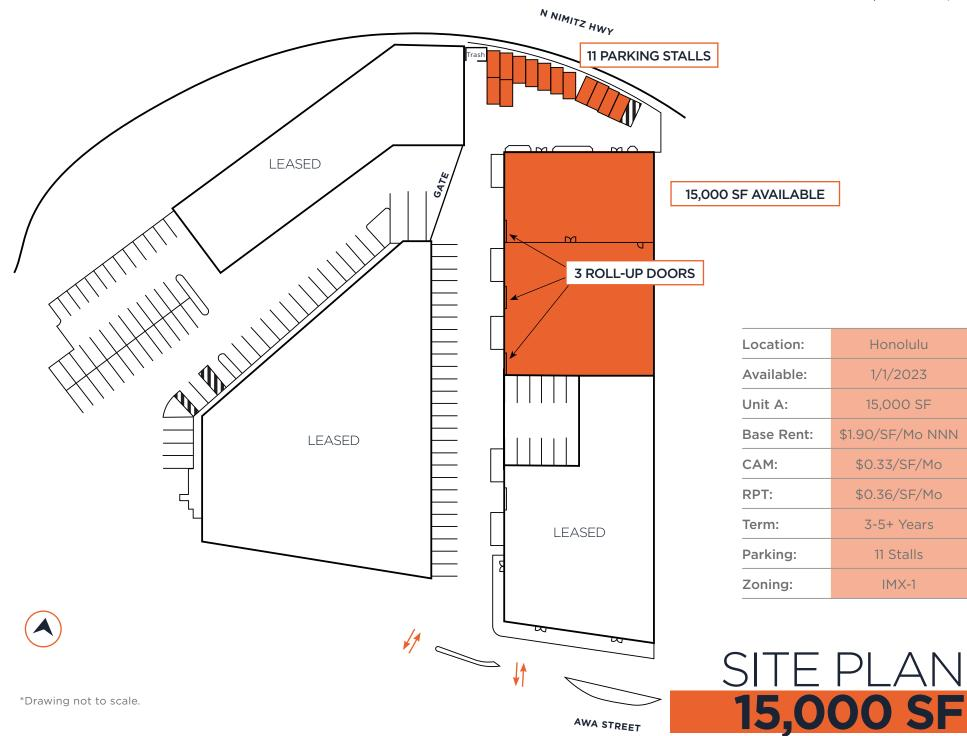


## PROPERTY **HIGHLIGHTS**

Great opportunity to lease a warehouse space within minutes of Honolulu's Central Business District and Honolulu Harbor. This 15,000 SF space comes with 9,000 SF of warehouse space and 6,000 SF of office space. The perfect combination for an office user that also needs warehouse storage space right next door.



#### 345 N NIMITZ HWY | HONOLULU, HI

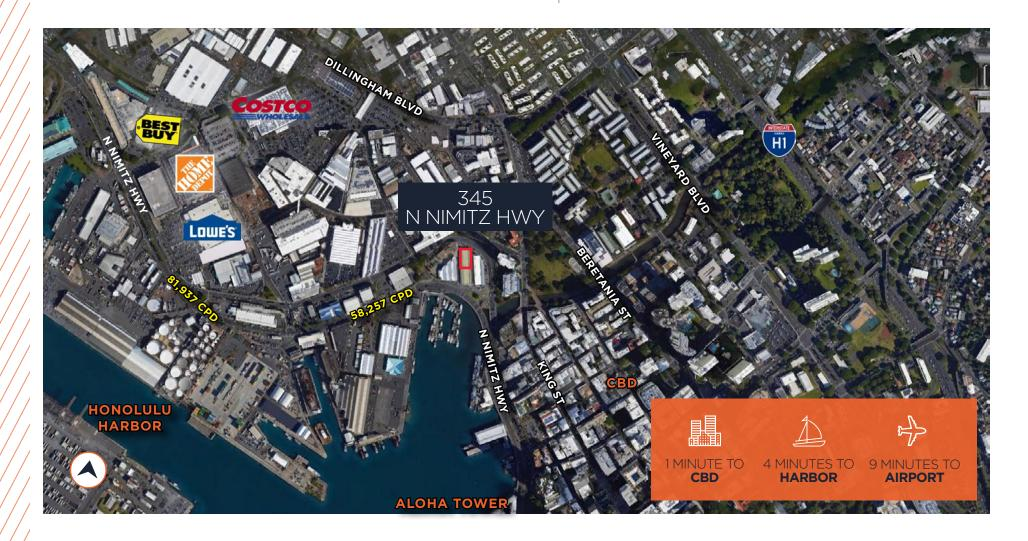


AWA STREET

# A DRIVING WORKFORCE

Located within walking distance to Honolulu Harbor, Aloha Tower, and the Central Business District.

လိုလို ကြိုက္ပို POPULATION	AVG. INCOME	HOUSEHOLDS
39,867	\$75,226	15,288
Within 1 Miles	Within 1 Miles	Within 1 Miles
197,226	\$90,464	77,531
Within 3 Miles	Within 3 Miles	Within 3 Miles
334,496	\$92,620	127,513
Within 5 Miles	Within 5 Miles	Within 5 Miles













#### ANTHONY PROVENZANO (B) SIOR, CCIM

+1 808 387 3444 aprovenzano@chaneybrooks.com

### **KELLY A. VEA (S)**

+1 808 489 2703 kvea@chaneybrooks.com

Independently Owned and Operated / A Member of the Cushman & Wakefield Alliance

©2022 CUSHMAN & WAKEFIELD CHANEYBROOKS. NO WARRANTY OR REPRESENTATION, EXPRESS OR IMPLIED, IS MADE TO THE ACCURACY OR COMPLETENESS OF THE INFORMATION CONTAINED HEREIN, AND SAME IS SUBMITTED SUBJECT TO ERRORS, OMISSIONS, CHANGE OF PRICE, RENTAL OR OTHER CONDITIONS, WITHDRAWAL WITHOUT NOTICE, AND TO ANY SPECIAL LISTING CONDITIONS IMPOSED BY THE PROPERTY OWNER(S). AS APPLICABLE, WE MAKE NO REPRESENTATION AS TO THE CONDITION OF THE PROPERTY (OR PROPERTIES) IN QUESTION.







# INFORMATION

